PRO CULINARY NUTRITION **TIPS & TRICKS**

Belonging to the Fungi biological kingdom, mushrooms are neither plant nor animal, containing a unique package of nutritional and flavour compounds that make them truly an X-factor culinary ingredient.

Here are some pro tips and tricks from Chef Adam Moore and Nutrition Scientist Dr. Flav to making the most of the culinary and nutritional benefits of the mighty mushroom.





Nutrition Scientist Dr. Flav

YOUR GUIDE TO

White mushrooms

(AGARICUS BISPORUS FAMILY)



🕭 SELECT



'Veil' should be attached to stalk on smaller mushrooms



Gills intact and moist on larger ones

Smooth appearance, firm (not slippery) dry and plump surface, with uniform colour.

STORE

- Original packaging or ventilated cardboard box.
- Never freeze fresh mushrooms.
- Sauteed mushrooms can be frozen up to one month.

PREPARE



Whole mushroom can be used with no waste.



Stems contain flavour and nutrition. Finely chop if a little tough or use in sauces, soups or stocks.



Gently wipe with a damp cloth.



A soft pastry brush is best to remove any dirt.



Whole mushrooms can be dried before use.

Keeps for up to 1

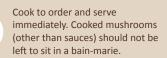
week in

the fridge



washed but should be quickly

Don't soak in water or wash sliced mushrooms.





<u>____</u>

Leave room in the pan for the moisture to evaporate when cooking.

GETTING THE MOST flavour FROM MUSHROOMS



Sauté mushrooms with butter or oil and caramelise until golden brown to unleash their flavoursome meaty umami flavour.



Roast mushrooms to get more sweet, salty and umami tastes with caramelised, nutty and buttery flavours.



Sear mushrooms for a more intense roasted, charred and smoky flavour and overall aroma.

Roasted WHOLE mushrooms are perfect for:

vegetarian dishes such as lasagnes or coated as a schnitzel

/ marinated with balsamic and topped with goats cheese for an entrée

✓ coated in a tandoori marinade for an alternative burger

Mushrooms offer a nutritious, lower salt but still flavoursome way to provide the savoury 'umami' taste that can help drive palatability of other foods.









For more flavoursome, meaty and plumper mushrooms:

1. In a hot fry pan add the fat (10g), mushrooms (200g), seasonings (1g), and water (50ml) 2. Bring to a boil until water absorbs 3. Sauté until golden brown in the residue

Try this flavour bomb! Coat mushrooms in miso paste and sauté or sear them for the ultimate in savoury umami flavour.

PRO TIP

Use bigger mushrooms for enhancing flavour in any recipe!

As mushrooms mature, their cell walls break down more easily and release their flavour compounds.


Drying, freezing and boiling are also good methods to degrade cell walls.

Flat and portobello are more mature mushrooms, often considered the tastiest.



MUSHROOM Inspiration





Make a mushroom **duxelle** with onion, parsley, thyme and butter for a great breakfast addition or function canapé.

Use mushrooms as a **stuffing** in a chicken instead of bread crumbs for a great flavour boost and gluten free option or a tasty accompaniment.

Mushrooms **perfectly pair with** apples, asparagus, bacon, balsamic or cider vinegar, beef, Brussel sprouts, burrata, butter, cabbage, carrots, cashews, cauliflower, charcuterie, cheese, chicken, chickpeas, chilli, coconut, coriander, cream, eggs, garlic, lamb, leeks, lettuce, limes, oysters, paneer, parsley, peanuts, peas, pork, potatoes, prawns, parsley, salmon, seafood, sourdough and bread, spinach, sweet potato, thyme, white wine, wasabi, and zucchini.

DID YOU KNOW?

If you put mushrooms straight in the pan with fat, the water coming out of the mushrooms will buffer the temp of the oil and keep it low so you won't get that Millard reaction.





Mushrooms make an amazing savoury custard called a chawanmushi, which is a Japanese steamed egg custard that is full of flavour.

✓ Flexitarian

✓ Gluten-free

✓ Limiting/reducing

animal foods

✓ Halal

✓ Keto

✓ Kosher

✓ Low-carb

Mushrooms can be used for most dictary needs

✓ Low-fat

✓ Low-salt

✓ Low-sugar

✓ Nut-free

✓ Plant-based

🗸 Vegan

✓ Vegetarian

GETTING THE MOST *intrition* FROM MUSHROOMS

Looking to reduce meat or sodium in a meal?



 Umami taste and unique meaty texture = Great meat substitute
Pasta sauce, stews, casseroles, mince and other mixed dishes

Need to create a delicious plant-based dish with enough protein?



When replacing meat with mushrooms, add extra plant protein - at least 1 cup legumes or 1/4 cup nuts per person.

The entire mushroom is edible from CAP to STEM!

While the **cap** of mushrooms is a richer source of bioactives,¹ its **stem** contains 40% more of the soluble fibre beta-glucan.²

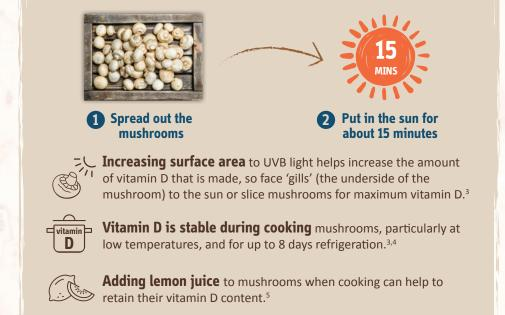
56

Exposing one portobello mushroom to about 15 minutes of sunlight can provide the same amount of vitamin D as a low dose vitamin D supplement (1000 IU).





You can buy UVB exposed mushrooms or easily do it yourself!



References: 1. Vetter. Food Chemistry. 2007;102:6-9. 2. Sari et al. Food Chem. 2017;216:45-51. 3. Roberts et al. J Agric Food Chem. 2008;56(12):4541-4. 4. Ng et al. Journal of Food Science and Technology. 2017;54(12):4100-11. 5. Ložnjak et al. Food Chem. 2018;254:144-9 Copyright © 2023 Horticulture Innovation Australia | Australian Mushrooms | All rights reserved. For educational purposes only.

Hort MUSHROOM

This project has been funded by Hort Innovation using the mushroom research and development levy and funds from the Australian Governme For more information on the fund and strategic levy investment visit horticulture.com.au



